

BVM-A Series

Broadcast and Professional Monitors for Evaluation, Critical and Reference Monitoring



The BVM-A Series of digital monitors — the widest ranging master-grade monitor series

BVM-A Series Broadcast and Professional Monitors



Sony is redefining its decades of professional monitor experience with the introduction of a new family of BVM Series monitors. The BVM-A Series of digital monitors, with a number of impressive enhancements, has been designed to surpass the conventional concepts of existing high-grade CRT monitors.

Positioned as a successor to the market-acclaimed Sony BVM-D Series, the BVM-A Series – as an industry first – presents a full and consistent line of master-grade CRT monitors.

The BVM-A Series monitors are offered in three different CRT sizes – the 32-inch*1 model with 16:9 aspect ratio, and the 20-inch*2 and 14-inch*3 models with 4:3 aspect ratios. All three monitors support multi-format input, accepting a range of SD and HD signal formats, with the added capability of dual-link HD-SDI input to monitor top-quality images up to 1080/50i and 1080/60i 4:4:4 RGB*4.

While inheriting the modular design concept from its predecessor BVM models, a thorough review of its input boards has been conducted. This has resulted in a simplified board lineup that makes input configuration easier while also offering optimised cost-per-input value. All BVM-A Series monitors use the same optional input boards, so they can be effectively shared between monitors when the need arises^{*5}.



The BVM-A Series also incorporates an all-new Ethernet™-based control system, allowing standard network cables and hubs to be used for easy configuration, high reliability, and high communication speed. And for monitor setup and control, the same logical menu structures and Auto Setup capabilities have been retained from its BVM predecessors, further facilitating system setup.

Designed to meet the critical needs of today and tomorrow, the BVM-A Series is the choice for any highgrade monitoring application in studio production, post-production, telecine and broadcast operations.

^{*1 29%-}inch viewable area measured diagonally. *2 19-inch viewable area measured diagonally.

^{*3 131%-}inch viewable area measured diagonally.

^{*4} with appropriate option cards inserted.

^{*5} The BVM-A Series input boards are not compatible with other earlier BVM Series monitors.

Top Quality Monitoring

A Full Line of Master-grade Monitors

The BVM-A Series of monitors comprises three models - the 32-inch BVM-A32E1WM⁻¹ and the 20-inch BVM-A20F1M⁻² and the 14-inch BVM-A14F5M⁻³ with a 4:3 aspect ratio. All three monitors have been developed in line with Sony's evaluation-grade monitor standards, providing the high resolution and wide and natural frequency response required for master monitoring applications. This consistent image quality is a significant benefit over conventional monitor product lines, which can offer lower specifications for smaller screen sizes.

- *1 29 %-inch viewable area measured diagonally.
- *2 19-inch viewable area measured diagonally. *3 13 1/2-inch viewable area measured diagonally.

Flat surface HR Trinitron

To provide the highest possible picture quality, all BVM-A Series monitors are equipped with CRTs manufactured by Sony, using EBU standard phosphors. Flat surface 16:9 aspect HR Trinitron CRTs have been exclusively designed for the BVM-A32E1WM model.

Faithful Colour Reproduction

The BVM-A Series monitors are designed to provide the most accurate phosphor chromaticity, white uniformity, and colour temperature, thereby achieving extremely faithful colour reproduction.

Stable Colour Temperature

The internal beam current feedback circuit equipped on the BVM-A Series monitors maintains a constant colour temperature over a long period of time.

Multi-format Signal Support

With the appropriate input boards installed, all BVM-A Series monitors support a spectrum of SD and HD signals with frequency responses ranging from 15 kHz to 45 kHz (horizontal)/48 Hz to 60 Hz (vertical). Input signals are scanned on the CRT raster at their native frequencies and native line counts, with no scan conversion processes involved.

Dual-link HD-SDI

To be prepared for the fast-paced changes in video production, the BVM-A Series monitors offer dual-link HD-SDI capability, meeting the SMPTE 372M standard. Using two HD-SDI connectors in a pair, the BVM-A Series allows a variety of digital 4:4:4 HD signals to be accepted in both GBR and Y/PB/PR signal formats.

BVM-A Series Acceptable Signal Formats

No	System nomenclature	Samples per active line	Active lines per frame	Frame Rate fV (Hz)	Interface sampling freq (MHz)	Samples per total line	Total lines per frame	Line Frequency fH (kHz)	Standard	
1	525/59.94/2:1	720	483	59.94	13.5	858	525	15.734	Rec.ITU-R BT.601	
2	625/50/2:1	720	575	50	13.5	864	625	15.625	Rec.ITU-R BT.601	
3	525/59.94/1:1	720	483	59.94	27	858	525	31.469	SMPTE 293M / Rec.ITU-R BT.1358	
4	625/50/1:1	720	576	50	27	864	625	31.25	Rec.ITU-R BT.1358	
5	1920x1080/24PsF	1020v1090/24DoE	1920	1080	48	74.25	2750	1125	27	SMPTE RP 211
		1920	1080	48/1.001	74.250/1.001	2750	1125	27/1.001	SWIFTE NF 211	
6*1	1920x1080/50/2:1	1920	1080	50	74.25	2640	1125	28.125	SMPTE 274M	
7*2	1920x1080/60/2:1	2 1000v1000/60/0.1	1920	1080	60	74.25	2200	1125	33.75	SMPTE 274M
		1920	1080	60/1.001	74.250/1.001	2200	1125	33.75/1.001	SIVIFIE 2/4IVI	
8	1920x1035/60/2:1	1020v1025/60/2+1	1920	1035	60	74.25	2200	1125	33.75	SMPTE 240M / BTA S-001B
		1920	1035	60/1.001	74.250/1.001	2200	1125	33.75/1.001	SIMIFIE 240IM / BIA 3-00 IB	
9	1280x720/60/1:1	1280	720	60	74.25	1650	750	45	SMPTE 296M	
		1280	720	60/1.001	74.250/1.001	1650	750	45/1.001	SIVIF TE 290IVI	
10	1280x720/50/1:1	1280	720	50	74.25	1980	750	37.5	SMPTE 296M	

^{*1} Also accepts 1920x1080/25PsF signals. *2 Also accept 1920x1080/30PsF signals

Flexible Input Configurations

Modular slot design

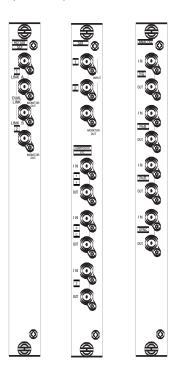
The BVM-A Series uses a modular slot design, so inputs can be configured according to individual needs. Three input board slots are available on all models. Optional input boards can be installed in any board slot, and in any combination. These Option boards utilize only one slot each, so up to three cards can be installed for maximum flexibility.

Logically designed input boards

In developing the BVM-A Series, Sony conducted a thorough review of its optional input boards. The result is a more logical and flexible input capability integrated into three optional boards, allowing easier configuration and better cost-per-input value. This approach also enables all BVM-A Series monitors to share the same boards. The following chart describes the input signal types that each board* accepts.



Optional Input Boards



BKM-62HS BKM-61D BKM-68X

Input Signals by board

Analogue	525/59.94/2:1 625/50/2:1 525/59.94/1:1 625/50/1:1 1920x1080/24PsF*3 1920x1080/50/2:1, 25PsF*3 1920x1080/60/2:1, 30PsF*3 1920x1035/60/2:1*3 1280x720/60/1:1*3 1280x720/50/1:1	Composite, YC (NTSC/PAL-M) Y R-Y B-Y / GBR Composite, YC (PAL/SECAM) Y R-Y B-Y / GBR Y R-Y B-Y / GBR Y R-Y B-Y / GBR Y PB PR / GBR	62HS	61D O	0 0 0 0
Analogue	625/50/2:1 525/59.94/1:1 625/50/1:1 1920x1080/24PsF*3 1920x1080/50/2:1, 25PsF*3 1920x1085/60/2:1, 30PsF*3 1920x1035/60/2:1*3 1280x720/60/1:1*3	Y R-Y B-Y / GBR Composite, YC (PAL/SECAM) Y R-Y B-Y / GBR Y R-Y B-Y / GBR Y R-Y B-Y / GBR Y PB PR / GBR			0 0 0
Analogue	525/59.94/1:1 625/50/1:1 1920x1080/24PsF*3 1920x1080/50/2:1, 25PsF*3 1920x1080/60/2:1, 30PsF*3 1920x1035/60/2:1*3 1280x720/60/1:1*3	Y R-Y B-Y / GBR Y R-Y B-Y / GBR Y R-Y B-Y / GBR Y PB PR / GBR		0	0 0 0
Analogue	525/59.94/1:1 625/50/1:1 1920x1080/24PsF*3 1920x1080/50/2:1, 25PsF*3 1920x1080/60/2:1, 30PsF*3 1920x1035/60/2:1*3 1280x720/60/1:1*3	Y R-Y B-Y / GBR Y R-Y B-Y / GBR Y PB PR / GBR			0
Analogue 1	625/50/1:1 1920x1080/24PsF*3 1920x1080/50/2:1, 25PsF*3 1920x1080/60/2:1, 30PsF*3 1920x1035/60/2:1*3 1280x720/60/1:1*3	Y R-Y B-Y / GBR Y PB PR / GBR			0
1 1 1	1920x1080/24PsF*3 1920x1080/50/2:1, 25PsF*3 1920x1080/60/2:1, 30PsF*3 1920x1035/60/2:1*3 1280x720/60/1:1*3	Y PB PR / GBR Y PB PR / GBR Y PB PR / GBR Y PB PR / GBR Y PB PR / GBR			0
1 1 1	1920x1080/50/2:1, 25PsF*3 1920x1080/60/2:1, 30PsF*3 1920x1035/60/2:1*3 1280x720/60/1:1*3	Y PB PR / GBR Y PB PR / GBR Y PB PR / GBR Y PB PR / GBR			
1 1 1	1920x1080/60/2:1, 30PsF*3 1920x1035/60/2:1*3 1280x720/60/1:1*3	Y PB PR / GBR Y PB PR / GBR Y PB PR / GBR			_
1 1	1920x1035/60/2:1*3 1280x720/60/1:1*3	Y PB PR / GBR Y PB PR / GBR			0
1	1280x720/60/1:1*3	Y PB PR / GBR			0
1					0
	1280x720/50/1:1				0
		Y PB PR / GBR			0
,					
	525/59.94/2:1	Component Digital (D1)	0	0	
SDI	323/39.94/2.1	Composite Digital (D2)		0	
	625/50/2:1	Component Digital (D1)	0	0	
	023/30/2.1	Composite Digital (D2)		0	
	1920x1080/24PsF*3	4:2:2 Single Link / Y PB PR	0		
글	1020/1000/2 11 01	4:4:4 Dual Link / Y PB PR / GBR	0		
<u> </u>	1920x1080/25PsF	4:2:2 Single Link / Y PB PR	0		
en.	1020/1000/20101	4:4:4 Dual Link / Y PB PR / GBR	0		
/st	1920x1080/30PsF*3	4:2:2 Single Link / Y PB PR	0		
S		4:4:4 Dual Link / Y PB PR / GBR	0		
pit	1920x1080/50/2:1	4:2:2 Single Link / Y PB PR	0		
(10 bit system only)		4:4:4 Dual Link / Y PB PR / GBR	0		
<u> </u>	1920x1080/60/2:1*3	4:2:2 Single Link / Y PB PR	0		
IQS 1	1000-100-100-10-10	4:4:4 Dual Link / Y PB PR / GBR	0		
	1920x1035/60/2:1*3	4:2:2 Single Link / Y PB PR	0		
_	1280x720/60/1:1*3	4:2:2 Single Link / Y PB PR	0		
	1280x720/50/1:1	4:2:2 Single Link / Y PB PR	0		
	Number of Digital Insula		0*4		
	Number of Digital Inputs		2*4	3	<u>0</u> 1
	Number of Analogue Inputs	0			

^{*3} Also compatible with 1/1.001 frame rates.

^{*} The BVM-A Series input boards are not compatible with other earlier BVM Series monitors.

^{*4} The BKM-62HS automatically detects SDI and HD-SDI input signals.

Operational Convenience

New Modular Monitor Control Unit (BKM-15R)

The modular design of the BVM-A Series, in which the monitor and control panel are provided as separate units, allows for greater flexibility in system integration. The BVM-A Series incorporates a new Monitor Control Unit – the BKM-15R – which can be attached below the monitor using the optional attachment kit* or connected remotely via an Ethernet cable.

* The optional BKM-35H Attachment Kit is for the BVM-A20F1M. The BKM-15R does not attach to the BVM-A32E1WM. An attachment kit is not required for the BVM-A14F5M.

Ethernet-based Remote Control*1

A huge benefit of the BVM-A Series is its new Ethernet-based remote control system. The BVM-A Series monitors and BKM-15R*2 Monitor Control Unit are equipped with Ethernet ports, allowing remote control of display parameters across a standard Ethernet connection.

The BVM-A Series Ethernet control system allows the connection of up to 32 nodes of monitors and BKM-15Rs. This means that with one BKM-15R, up to thirty-one monitors can be controlled.

- *1 Earlier remote control units (BKM-10R and BKM-11R) are not compatible with the BVM-A Series Ethernet control system.
- *2 The BKM-15R is not compatible with earlier BVM Series monitors.

Memory Stick® Media Slot

The optional BKM-15R has a Memory Stick™ slot to save and load monitor setup and adjustment data on Memory Stick media*. In multiple monitor systems, this allows data to be exchanged between units so that the same setup and adjustment status is easily retained.

* Accepts standard-type Memory Stick media only. Memory Stick media with high-speed transfer capability or Magic Gate copyright protection technology cannot be used.





BMK-15R Monitor Control Unit

Remote Maintenance

The BVM-A Series monitors support the SNMP protocol through their Ethernet ports, which allows maintenance information to be monitored. By using compatible remote-maintenance software, it is possible to monitor the display's status as well as upgrade software via a Local Area Network.

- Status (model name, serial number, IP address, software version, etc.)
- Error information
- Upgrade software (ftp)

Marker Settings

The BVM-A Series monitors can display various markers, including an aspect marker, safe area marker, and cente marker.

In addition to this flexible selection of marker types, detailed display settings of each marker are offered. For example, the brightness, horizontal position, and width of aspect markers can all be controlled, while the height and width of safe area markers can also be adjusted. What's more, users can also choose to display the title of the safe area marker, and select its position and size.

These flexible marker controls, together with the choice of many different marker selections, make the BVM-A Series the perfect all-round display device for a variety of shooting scenarios – from SD/HD video acquisition to digital cinematography.

Marker Variation

	Aspect Mode	16:9, 15:9, 14:9, 13:9, 4:3, 2:39:1, 2:35:1, 1.85:1, 1.77:1, VARIABLE		
Aspect Marker	Aspect Marker Color	White, Red, Green, Blue, Yellow, Cyan, Magenta		
	Aspect Blanking	Black, Gray		
	Marker Mode	SHAPE A, SHAPE B, SHAPE C		
Safe Area/ centre Markers	Area Size	80%, 88%, 90%, 93%, VARIABLE		
Contro Warkers	Centre Marker	Short, Long		
Safe Title Display		Width, Height, H Position, V Position		

4 Marker Examples



Screen Size: 16:9
Aspect Mode: 2.35:1
Aspect Marker Color: White
Marker Bright: 90IRE
Width: THICK
Safe Area: SHAPE A
Area Size: 80%
Centre Marker: Short
Aspect Blanking: Off



Screen Size: 16:9
Aspect Mode: 14:9
Aspect Marker Color: White
Marker Bright: 40IRE
Width: THIN
Safe Area: SHAPE B
Area Size: 80%
Centre Marker: Short
Aspect Blanking: Off
Safe Title: ON



Screen Size: 16:9
Aspect Mode: 13:9
Aspect Marker Color: White
Marker Bright: 40IRE
Width: THICK
Safe Area: SHAPE C
Area Size: 80%
Centre Marker: SHORT
Aspect Blanking: ON, HALF



Screen Size: 16:9
Aspect Mode: 4:3
Aspect Marker Color: Green
Marker Bright: 90IRE
Width: THICK
Safe Area: SHAPE C
Area Size: 80%
Centre Marker: LONG
Aspect Blanking: ON, BLACK

Easy Setup and Adjustment

Auto White Balance

The colour temperature of BVM-A Series monitors can be automatically adjusted by the auto white balance function using the optional Sony BKM-14L* Auto Setup Probe. Probes from other manufacturers, including the Konica Minolta CA100/100 plus, DK-Technologies PM5639,THOMA TF6 and UDT Instruments SLS 9400 can also be used.

* The Sony BKM-14L is required for auto uniformity and landing adjustment. Probes other than the Sony BKM-14L require a cable to connect the colour analyser to the monitor.

Auto Chroma/Phase/Matrix Setup

The BVM-A Series monitors automatically select the most appropriate decode matrix from one of the three matrices (ITU 601, ITU 709, or SMPTE 240M), according to the input signal.

An Auto Chroma/Phase setup function is also provided, which automatically adjusts the monitor's chroma, phase and matrix using external colour bars.

Beam Landing Correction

The BVM-A32E1WM is capable of correcting beam landing shift that may occur as a result of terrestrial magnetic influence. This correction can be made manually*, or automatically with the use of the optional BKM-14L Auto Set-up Probe.

* Beam Landing Correction on the BVM-A20F1M and BVM-A14F5M is performed manually.

Digital Uniformity

With the BVM-A Series monitors, white can be reproduced uniformly on every point of the screen, even in the peripheral area, using the digital uniformity circuit. This adjustment can be made manually or automatically, with the use of the optional BKM-14L Auto Set-up Probe.

Digital Convergence

The BVM-A32E1WM is capable of adjusting the convergence at each point of the screen, even in the peripheral area, through the digital convergence circuit.

"+12dB Chroma Up" Button (BKM-15R)

A "CHROMA UP" button located on the BKM-15R front panel allows the Chroma Level to be boosted by +12dB. This is a convenient feature for adjusting camera white balance with a high degree of accuracy.

"Character Off" Button (BKM-15R)

To facilitate parameter adjustments, the On-Screen Menu indication can be taken off the screen, while the Menu mode is still active. The On-Screen Menu indication can be toggled on or off simply by the press of a button on the BKM-15R front panel.

"Colour Temp" Button (BKM-15R)

A Colour Temperature button located on the BKM-15R front panel enables instant access to the manual white balance adjustment mode without using the On-Screen menu.



Chroma Up, Character Off and Colour Temperature buttons

SONY SONY

BKM-14L Auto Set-up Probe

Other Features

- Parallel remote control function
- Built-in test signal generator for crosshatch, 100% white signal, 20% gray signal, grayscale, and PLUGE (Picture Line Up Generating Equipment)
- H/V delay function for checking the horizontal and vertical synchronisation signals
- Auto and manual degaussing

Optional Accessories



BKM-15R Monitor Control Unit



BKM-62HS HD SDI/SDI Input Adaptor



BKM-61D SDI/Analogue Multi Input Adaptor



BKM-68X Analogue Component Input Adaptor



BKM-14L Auto Set-up Probe



BKM-30E20 19" EIA Standard Rack Mount Kit (for BVM-A20F1M monitors)



BKM-30E14 19" EIA Standard Rack Mount Kit (for BVM-A14F5M monitors)



BKM-35H Monitor Control Unit Attachment Kit (for BKM-15R with 20" monitors)

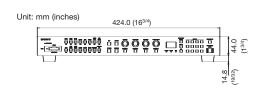


MB-510 19" Rack Mount Kit (for BKM-15R)



SMF-700 Monitor Interface Cable

BKM-15R Specifications



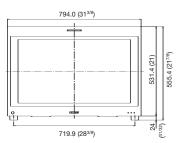
GENERAL	
Power requirements	AC: 100 V to 240 V, 50/60 Hz /
	DC: 5 V (supplied from Monitor) / AC is prior to DC
Power consumption	11 W (MAX)
Dimensions (W x H x D) (inch)	424.0 X 58.8 X 247.8 (mm) / 16 3/4 X 2 3/8 X 9 7/8
Mass	approx. 2 kg approx. 4 lb 7 oz
Operating temperature	0 to 35 °C Optimum operating range 20 to 30 °C
Storage temperature	-10 to 40 °C
Humidity	30 to 90 % (no condensation)
INPUT/OUTPUT	
LAN	Ethernet (10 BASE-T/100 BASE-TX), RJ-45 x1
DC 5V IN	Circle 4-pin DC Connector (male x1)
OTHERS	
Memory stick slot	Memory Stick/Memory / Stick Duo Compatible

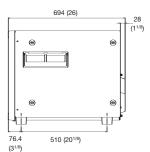


BVM-A32E1WM Specifications

ENERAL	•				
Signal format	15.625 kHz to 45 kHz (For more details,				
Signal format	please refer to the Acceptable Formats table.)				
Type	Display unit				
Power requirements	100 V to 240 V AC ± 10%, 50/60Hz				
Power consumption	approx. 235 W				
(with Option board; Max.)	арргох. 200 ч				
Dimensions (W x H x D)	794.0 X 555.4 X 694.0 (mm) / 31 3/8 x 21 7/8 x 26 (inch)				
Mass	approx. 96 kg / (211 lb 10 oz)				
CRT CRT type	32-inch HR Trinitron (flat surface, 16:9 aspect)				
AG pitch	0.32~0.36mm, 90 ° deflection, Ø29.1 mm in-line gun				
Visual screen	4:3 491.3 x 368.5 mm, (614.1 mm)				
(Viewable area,	4:3 19 3/8 x 14 5/8 inch , (24 1/4 inch)				
measured diagonally)	16:9 655.2 x 368.5 mm, (751.7 mm)				
W x H (Diagonal)	16:9 25 7/8 x 14 5/8 inch , (29 5/8 inch)				
Phosphor	SMPTE-C/EBU				
NPUT / OUTPUT Video	Refer to "Input Signals by board" chart				
Control LAN	Ethernet (10 BASE-T/100 BASE-TX), RJ-45 x1				
Parallel remote	D-sub 9-pin x 1 (Short to ground)				
Option	RS-232C serial interface, Mini DIN 8-pin x 1				
Орион	1.0 Louis containmentato, Milli Dire o pin x 1				
IDEO SIGNAL PERFORMANCE					
Differential gain (DG)	Within 5% for luminance from 0 to 70 cd/m2				
Differential phase (DP)	Within 5° for luminance from 0 to 70 cd/m2				
Frequency response	48 Hz to 30 MHz +1dB/-3 dB				
DC restoration	Back porch type, back porch level:				
	within 1% of peak luminance, 10 to 90% APL				
YNCHRONISATION					
Retrace Horizontal	under 3.77 μ sec				
time Vertical	under 650 µ sec				
une vertical	under 000 µ Sec				
ASTER AND PICTURE PERFORMA	ANCE				
Normal scan	5% over scan of the effective picture area				
Under scan	3% under scan of the effective picture area				
Linearity	Less than 1% within circle centered on the screen with				
	a diameter equal to the vertical height, 2% at any other point*				
Colour temperature	D65 / D93 / D56 / USER1-5 (User adjustable)				
Convergence	Less than 0.5mm within circle centered on the screen with				
	a diameter equal to the vertical height, 0.8 mm at any other point				
Preset brightness	70 cd/m2 (when a 1.0 Vp-p 100% white signal is input)				
Stability of raster size	1% of picture height				
	(at 70 cd/áu peak luminescence, 10 to 90 % APL)				
Scan delay Horizontal	Approx. 2/9 line				
Vertical	Approx. 1/2 field				
Resolution (Centre)	16:9: 1000 TV lines, 4:3 1000 TV lines				
PERATING CONDITIONS					
Operating temperature	0 to 35 °C, Optimum operating range 20 to 30 °C				
Storage temperature	-10 to 40 °C				
Humidity	30 to 90 % (no condensation)				
,					
THERS					
Supplied accessories	AC cable, AC plug holder, Fuse, Operation manual				
1080/60i and 1035/60i only					

Dimensions Unit: mm (inches)







BVM-A20F1M Specifications

GENERAL					
Signal format	15.625 kHz to 45 kHz (For more details,				
•	please refer to the Acceptable Formats table.)				
Type	Display unit				
Power requirements	100 V to 240 V AC ± 10%, 50/60Hz				
Power consumption	200 W				
(with Option board; Max.)					
Dimensions (W x H x D)	444 X 414 X 570 (mm) / 17 3/8 x 16 3/8 x 22 1/2 (inch)				
Mass	approx. 40 kg / (88 lb 3 oz)				
CRT CRT type	20-inch HR Trinitron				
AG pitch	0.30 mm, 90 ° deflection, Ø30.6 mm in-line gun				
Visual screen	4:3 386 x 291 mm, (482 mm)				
(Viewable area,	4:3 15 1/4 x 11 1/2 inch , (19 inch)				
measured diagonally)	16:9 386 x 218 mm, (443 mm)				
W x H (Diagonal)	16:9 15 1/4 x 8 5/8 inch , (17 1/2 inch)				
Phosphor	SMPTE-C/EBU				
INPUT / OUTPUT					
Video	Refer to "Input Signals by board" chart				
Control LAN	Ethernet (10 BASE-T/100 BASE-TX), RJ-45 x1				
Parallel remote	D-sub 9-pin x 1 (Short to ground)				
Option	RS-232C serial interface, Mini DIN 8-pin x1				
DC 5V IN	Circle 4-pin DC Connector (female x1)				
VIDEO SIGNAL PERFORMANCE					
Differential gain (DG)	Within 5% for luminance from 0 to 100 cd/m ²				
Differential phase (DP)	Within 5° for luminance from 0 to 100 cd/m ²				
Frequency response	48 Hz to 30 MHz +1dB/-3 dB				
DC restoration	Back porch type, back porch level:				
	within 1% of peak luminance, 10 to 90% APL				
SYNCHRONISATION					
Retrace Horizontal	under 3.77 µ sec				
time Vertical	under 650 µ sec				
RASTER AND PICTURE PERFORM	IANCE				
Normal scan	5% over scan of the effective picture area				
Under scan	3% under scan of the effective picture area				
Linearity	Less than 0.5% within circle centered on the screen with				
Linearity	a diameter equal to the vertical height, 1% at any other point				
Colour temperature	D65 / D93 / D61 / USER1-5 (User adjustable)				
Convergence	Less than 0.4mm within circle centered on the screen with				
Convergence	a diameter equal to the vertical height, 0.7 mm at any other point				
Preset brightness	100 cd/m² (when a 1.0 Vp-p 100% white signal is input)				
Stability of raster size	1% of picture height (at 100 cd/m² peak luminescence, 10 to 90% APL)				
Scan delay Horizontal	Approx. 2/9 line				
Vertical	Approx. 2/9 line Approx. 1/2 field				
Resolution (Centre)	16:9: 700 TV lines, 4:3 900 TV lines				
resolution (Gentle)	10.0. 100 14 111165, 4.0 500 14 111165				
OPERATING CONDITIONS					
Operating temperature	0 to 35 °C, Optimum operating range 20 to 30 °C				
Storage temperature	-10 to 40 °C				
Humidity	30 to 90 % (no condensation)				
OTHERS					
Supplied accessories	4:3 mask, Fuse, AC cable, AC plug holder, Tally label, Operation				
	manual				

manual

BVM-A14F5M Specifications

		1				
GENERAL		45.005.111 + 45.111 /5				
Signal for	rmat	15.625 kHz to 45 kHz (For more details,				
_		please refer to the Acceptable Formats table.)				
Туре		Stand-alone monitor				
	quirements	100 V to 240 V AC ± 10%, 50/60Hz				
	onsumption	170 W (Max.)				
	tion board; Max.)					
Dimensions (W x H x D)		482 X 280 X 571 (mm) / 19 x 11 1/8 x 22 1/2 (inch)				
Mass		approx. 26 kg / (57 lb 5 oz)				
CRT	CRT type	14-inch HR Trinitron				
	AG pitch	0.25 mm, 90 ° deflection, Ø29.4 mm in-line gun				
	Visual screen	4:3 267.5 x 200.6 mm, (331.6 mm)				
	(Viewable area,	4:3 10 % x 8 inch , (13 1/8 inch)				
	measured diagonally)	16:9 267.5 x 150.5 mm, (306.9 mm) 16:9 10 5/8 x 6 inch , (12 ½ inch)				
	W x H (Diagonal)					
Phospho	r	SMPTE-C/EBU				
NPUT / O	UTPUT					
Video		Refer to "Input Signals by board" chart				
Control	LAN	Ethernet (10 BASE-T/100 BASE-TX), RJ-45 x1				
	Parallel remote	D-sub 9-pin x 1 (Short to ground)				
	Option	RS-232C serial interface, Mini DIN 8-pin x 1				
	GNAL PERFORMANCE	Within 5% for luminance from 0 to 70 cd/m ²				
	al gain (DG)					
	al phase (DP)	Within 5° for luminance from 0 to 70 cd/m²				
Frequency response		48 Hz to 30 MHz +1dB/-3 dB				
DC resto	ration	Back porch type, back porch level:				
		within 1% of peak luminance, 10 to 90% APL				
SYNCHRO	ONISATION					
Retrace Horizontal time Vertical		under 3.77 μ sec				
		under 650 µ sec				
		·				
	AND PICTURE PERFORMA					
Normal s		5% over scan of the effective picture area				
Under so	an	3% under scan of the effective picture area				
Colour temperature		Less than 0.5% within circle centered on the screen with				
		a diameter equal to the vertical height, 1% at any other point				
		D65 / D93 / D61 / USER1-5 (User adjustable)				
Convergence		Less than 0.4 mm within circle centered on the screen with				
Dunnah I	i alaka a a a	a diameter equal to the vertical height, 0.7 mm at any other point				
Preset br		100 cd/m² (when a 1.0 Vp-p 100% white signal is input)				
	of raster size	1% of picture height (at 100 cd/m² peak luminescence, 10 to 90 % APL				
ocan dela	ay Horizontal	Approx. 2/9 line				
Decelor	Vertical	Approx. 1/2 field				
resolutio	on (Centre)	16:9: 600 TV lines, 4:3 800 TV lines				
OPERATIN	NG CONDITIONS					
Operating temperature		0 to 35 °C, Optimum operating range 20 to 30 °C				
	temperature	-10 to 40 °C				
Humidity		30 to 90 % (no condensation)				
OTUED:						
OTHERS	accessories	4:3 mask, Fuse, AC cable, AC plug holder, Tally label, Operation				
Supplied	accessories	4:3 mask, ruse, AC cable, AC plug noider, Tally label, Operation				



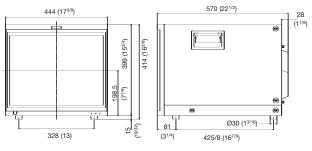
BVM-A32E1WM

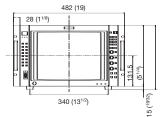


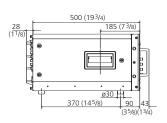
BVM-A20F1M

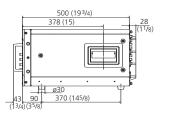


BVM-A14F5M











Services from Sony

Working with you, working for you.

Recognising that every company and every challenge is unique, we offer a complete and comprehensive range of services all the way through consulting, planning, financing, implementation, training, servicing, maintenance and support. Choose exactly what's right for you, when and where you need it.

Sony Professional Services: Tailor-made design, installation and project management of audio-visual and IT (AV/IT) systems using skills developed over 25 years of systems integration.

Sony Financial Services: Innovative and flexible finance solutions designed to meet budgetary and financial requirements and constraints, enabling businesses to always have the most current technology.

Sony Training Services: A range of off-the-shelf or customised training services from basic operation through to high-level technical maintenance.

Sony Support Services: Fully integrated and customised support for products and systems throughout their operational life, combining proactive and reactive technical services

Not all services are available in all countries.

If you'd like to find out more about what we do, who we do it for and how we do it, visit http://www.sonybiz.net or contact your local Sony office.

©2006 Sony Corporation. All rights reserved.

Reproduction in whole or in part without permission is prohibited.

Features and specifications are subject to change without notice.

All non-metric weights and measurements are approximate.

Images on monitors are simulated.

Sony, Memory Stick, and Trinitron are trademarks of Sony Corporation.

Ethernet is a trademark of Xerox Corporation.

All other trademarks are the property of their respective owners.

CA BVM-A Series/GB- 705/2006